HTC9



CATEGORY

TOPAZ CAFÉ RANG

RANGE

Topaz Cake Display

LINIT

RFFRIGFRATOF

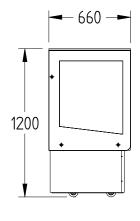
TYPF

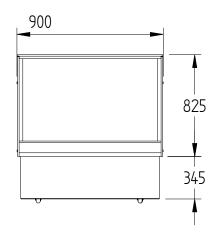
SELE CONTAINED

SHELVES

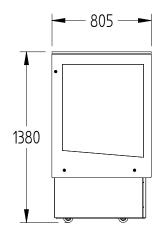
3

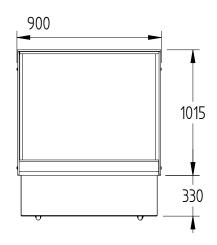












SPECIFICATIONS		
DIMENSIONS - W X D X H (ON CASTORS) MM		900 W x 660 D x 1200 H
TEMPERATURE		1°C / 4°C
WEIGHT UNPACKED (KG)		220
DOOR TYPE		Standard: SL (Sliding Rear Doors)
FINISH		SS (Stainless Steel exterior)
SHELVES (INCLUDING BASE)		3
ELECTRICAL		
POWER SUPPLY		10 amp
HTC MODELS F	RUNNING AMPS	3.0
GAS TYPE		
REFRIGERANT F	FRIDGE MODELS	R134a

^{***} For **OPTIONS** refer to the current Williams Price Guide